

LI-AR0234CS-ST100-GM2C-120H





Address:

910 Auburn Ct Fremont, CA 94538 USA



Phone:

+1 (408)263-0988

Fax:

+1 (408)217-1960



Sales:

sales@leopardimaging.com

Support:

support@leopardimaging.com



INTRODUCTION

The LI-AR0234CS-ST100-GM2C-120H is the professional 3D depth camera where cutting-edge technology meets effortless usability. Equipped with ON Semiconductor 2.3MP CMOS digital image sensor AR0234CS, our camera provides unparalleled depth sensing capabilities, allowing ease while teams or enthusiasts work at the edge of ADAS, autonomous driving, robotics and immersive enjoyments. Dive into a world of limitless possibilities with this camera, where every detail is captured with precision and every interaction is taken to new heights.

FEATURES & HIGHLIGHTS



With 121.5° horizontal and 147.5° diagonal field of view, it helps to perceive the world in 3D with greater depth and dimension of field, sharper image quality and more details.



It is easy to deploy the camera in different systems and environments thanks to its flat bottom and flexible mounting options.



2 x Global shutters capture the entire frame at the same time, freeze the motion at a specific point in time, offering an accurate representation of moving subjects without distortion.



Built-in 6-axis IMU for enhanced spatial and positional awareness.

APPLICATIONS

- Bar Code Scanner
- 3D Scanning
- Positional Tracking
- Iris Scanning
- Machine Vision

- Augmented Reality
- Virtual Reality
- Biometrics
- Gesture Recognition
- Depth Sensing



• TECHNICAL SPECIFICATIONS

General		
Use environment	Indoor / Outdoor	
Baseline	100 mm	
IP Rating	IP67	
Video Output	1200P @ 60 fps with output resolution side-by-side 2 \times (1920 \times 1200) 1200P @ 30 fps with output resolution side-by-side 2 \times (1920 \times 1200)	
Power Supply Range	9 ~ 19 VDC	
Power Consumption (NVIDIA® AGX Xavier™)	118 mA @ 12 VDC (2 * 1920 × 1200 @ 60 fps)	
IMU (Inertial Measurement Unit)	BMI088	
Serializer	Maxim GMSL2	
Part#	LI-AR0234CS-ST100-GM2C-120H	
Depth		
Depth Range	0.4 ~ 8 m	
Depth Technology	Neural Stereo Depth Sensing	
Object Detection		
Object Types	Vehicles, persons, custom objects	
Object Tracking	Supported	
Detection Outputs	Location, unique ID, bounding boxes 2D, segmentation masks	
Image Sensor		
Sensor	ON Semiconductor 2.3MP CMOS Image Sensor AR0234CS (QTY: 2)	
Optical Format	1/2.6"	
Resolution	1920 (H) $ imes$ 1200 (V) (active pixels)	
Pixel Size	$3.0 imes 3.0 \mu m$	
Output Format	10-bit RAW	
Color / Mono	Color	
Shutter	Global shutter	



LENS SPECIFICATIONS

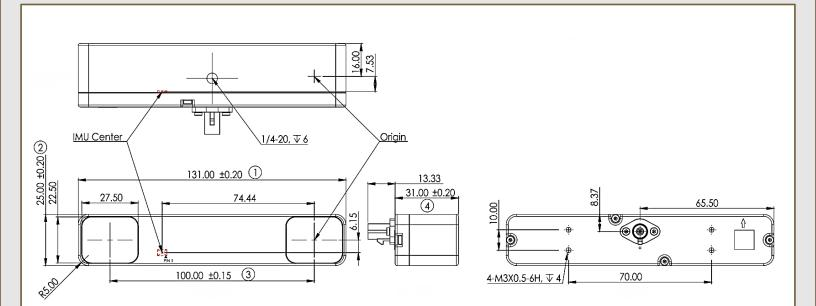
Focal Length	2.8 mm
Aperture, F/#	2.0
Field of View (FOV)	147.5° (diagonal) / 121.5° (horizontal) / 73.5° vertical
Optical Distortion	< -65.3%
Relative Illumination	> 30%
Glass Cover	No
IR Filter	650 nm IR cut filter
Lens Mount	Active Alignment (AA)

→ PHYSICAL, ENVIRONMENTAL, & CERTIFICATION

Physical Features			
Weight	~ 156 g		
Size	131.0 (L) × 25.0 (W) × 44.33 (D) mm		
Connector	Fakra Z type connector		
Mounting Mechanism	One 1/4"-20 UNC-2B thread mounting point. Thread depth: 6 mm Four M3 × P0.5-6H thread mounting points. Thread depth: 4 mm Tripod M3 × P0.5-6H thread mounting point M3 × P0.5-6H thread mounting point		
Environmental Features			
Operating Temp	-20°C ~ +50°C		
Storage Temp	-40°C ~ +70°C		



DIMENSIONS



NOTE:

- Other unmarked tolerances refer to the tolerance table.
- ⊗ marked are important sizes.
- All materials are compliant with RoHS requirements.
- IMU location is shown in the drawing.
- Unit: mm

TOLERANCE TABLE					
LENGTH TOL	ERANCE	CHAMFER TOLERANCE		ANGLE TOLERANCE	
Size X	Tolerance	Size X	Tolerance	Size X	Tolerance
0.5 < X≤3	±0.1	0.5 < X≤3	±0.2	X≤10	±1°
3 < X≤6	±0.1	3 < X≤6	±0.5	10 < X≤50	±30'
6 < X≤30	±0.2	6 < X≤30	±1	50 < X≤120	±20'
30 < X≤120	±0.3			120 < X≤400	±10'
120 < X≤400	±0.5				
400 < X≤1000	±0.8	X>30	±2	X > 400	±5'
X > 1000	±1.2				

IMAGE ORIENTATION





DEPTH PERFORMANCE

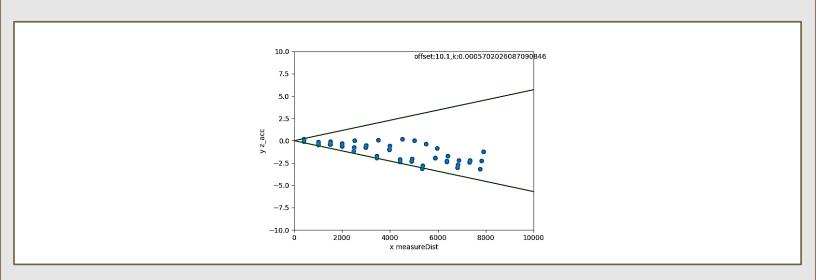
DISTANCE & Z-ACCURACY

NOTE:

Z-STD, Z-DISTORTION, Z-Fill-Rate has little difference for the distance from 0.4 m to 8.0 m.

Distance	Theoretical - Z-Accuracy	Testing - Z-Accuracy	
0.4 meter	< 0.095%	0.10%	
1 meter	< 0.57%	-0.33%	
2 meter	< 1.14%	-0.52%	
3 meter	< 1.71%	-0.66%	
4 meter	< 2.28%	-0.83%	
5 meter	< 2.85%	-1.45%	
6 meter	< 3.42%	-1.57%	
7 meter	< 3.99%	2.32%	
8 meter	< 4.56%	-2.52%	

MEASURED DATA GRAPH



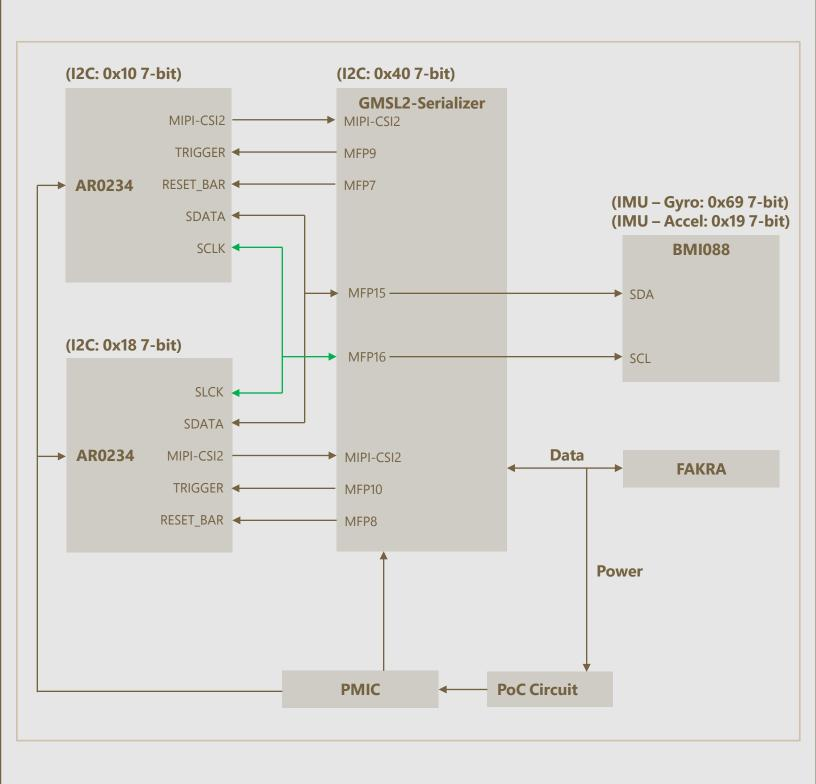
Test Condition:

- 1. Target to generate depth image: random_target.bmp (image on the right)
- 2. The same ROI is selected under all measured distances.
- 3. ROI size: 100 (W) x 50 (H) pixels





SYSTEM BLOCK DIAGRAM





RECOMMENDED ADAPTER BOARDS

LI-JAG-ADP-GMSL2-8CH:

- Nvidia Part#: P3762 A03
- Supports up to 8 cameras
- DeSerializer: Maxim MAX96712
- Compatible with NVIDIA® Jetson AGX Orin[™] Developer Kit and LI-AGO-CB carrier board

For more info, refer to:

https://leopardimaging.com/product/platform-partners/nvidia/nvidia-jetson-orin/agx-orin-cammera-kits/lijag-adp-gmsl2-8ch/



Connector to NVIDIA® Jetson AGX Orin™ Developer Kit or LI-AGO-CB



E3653_A03:

- Supports up to 4 cameras
- DeSerializer: Maxim MAX96712
- Compatible with NVIDIA® Jetson AGX Xavier™ and AGX Orin™ Developer Kit.

For more info, refer to:

https://leopardimaging.com/product/ accessories/adapters-carrierboards/for-nvidia-jetson/e3653-a03/





Connector to NVIDIA®

▶ Jetson AGX
Xavier™ and AGX Orin™
Developer Kit



USB3.0 CAMERA KIT

LI-GMSL2-USB







Bottom View

LI-AR0234CS-ST100-GM2C-120H can connect to LI-GMSL2-USB as a USB 3.0 camera.

Part#: LI-USB30-AR0234CS-ST100-GM2C-120H

SPECIFICATIONS

- USB 3.0 Super Speed support
- UVC compliant
- Global shutter
- Allows customization
- 12 VDC power supply for camera
- Weight: ~ 251 g
- Single Coax Cable transmits up to 12 meters PoC (Power over Cable)
- Power consumption: 86 mA @ 12 VDC
- Resolution: 2 * (1920 × 1200) @ 7.9 fps
- Compatible with Windows, Linux OS and other OS which have UVC drivers

NOTE: LI-AR0234CS-ST100-GM2C-120H syncs RAW images output side by side (no depth processing function)



BOM

#	ltems	QTY
1	LI-AR0234CS-ST100-GM2C-120H	1
2	LI-GMSL2-USB	1
3	3-Meter Fakra Cable	1
4	12 VDC Power Supply	1
5	USB3.0 Cable	1

SDK SUPPORTED

- Camera Tool Source Code in C#
- Capture & Display
- Register Access Function



REVISION HISTORY

Revision	Description	Release Date
1.0	First release.	9 Aug 2024

910 Auburn Ct, Fremont, CA 94538, USA

Phone: +1-408-263-0988 Fax: +1-408-217-1960

Email: sales@leopardimaging.com Website: www.leopardimaging.com



Leopard Imaging Inc.